# TGX 4X2 LOW HEIGHT TRACTOR

Chassis Specification:

TGX 18.430 4x2 LL SA

TGX 18.470 4x2 LL SA

TGX 18.510 4x2 LL SA



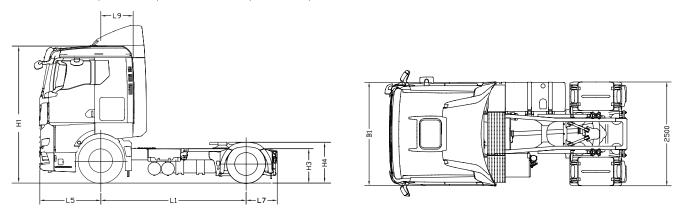


# **TGX 4X2 LOW HEIGHT TRACTOR**

TGX 18.430 4x2 LL SA TGX 18.470 4x2 LL SA TGX 18.510 4x2 LL SA

#### Base Cab Model TGX 'GN' Cab

For cab variants, options and specifications see separate cab specification sheet.



#### Vehicle Dimensions (mm)

L1	Wheelbase		3600
L5	Front overhang		1475
L7	Rear overhang		800
L9	Centre line front axle to back of cab		805
B1	Width across rear tyres		2480
B2	Cab width over wings		2499
H1	Cab height	- laden	3229
		- unladen	3244
НЗ	Frame height at centre rear wheels	- laden	842
-		- unladen	872
H4	Fifth wheel height	- laden	1007
		- unladen	1037

#### Turning Circle (m)

WTW	Wall to Wall	14.8
KTK	Kerb to Kerb	12.9
Optimu	m fifth wheel position forward of third axle	585

### Unladen Weights (kg +/- 2.5%)

Front axle	5481
Rear axle	2107
Total	7588

 $\label{thm:continuous} \mbox{Unladen weights are for vehicle in standard specification with full tanks of fuel and $AdBlue^{\circledcirc}$ and include driver.}$ 

Plated	d/Operating Weights (kg)	Design	UK Legal
GTW	Gross Train Weight	40000	40000
GVW	Gross Vehicle Weight	18000	18000
Front a	xle	7500	7500
Rear ax	xle	11500	11500

Tyre changes can affect legal weights.

#### **Optional Equipment & Weights**

Steel front bumper	+64	GM Cab	-5
9.00 x 22.5 Alloy Wheels	-85	GX Cab	+54
PTO	+6	Remove air management kit	-71



Engine Model - Euro 6	D2676LFAJ	D2676LFAI	D26LFAF	Features
Engine Power (PS)	430	470	510	Selective Catalytic Reduction
Rated Speed (rpm)	1800	1800	1800	■ Cruise Control
Torque (Nm)	2200	2400	2600	Exhaust brake
Torque Range (rpm)	930 - 1350	930 - 1350	930 - 1350	<ul><li>Road Speed Limiter (89 km/h)</li></ul>
Cylinders	6	6	6	■ OBD-E
Capacity (cc)	12419	12419	12419	<ul><li>Suitable for EN15940</li></ul>

#### Performance at 40000 kg

Engine Power	Gearbox	Axle Ratio	Geared Road Speed	Engin	e RPM	Starting Grade	Tyre Size
			(mph)	@55 mph	@50 mph		
430PS	14.27 DD	2.31:1	85	1164	1047	33%+	315/60R22.5
470PS	14.27 DD	2.31:1	85	1164	1047	33%+	315/60R22.5
510PS	14.27 DD	2.31:1	85	1164	1047	33%+	315/60R22.5

510PS	14.27 DD	2.31:1	85	1164	1047	33%+	315/60R22.5
Clutch		Axles			Braki	ng System	
Single plate 430mm of	diameter, asbestos	Steer	Drop beam		Туре	Ele	ctronic Brake System
free lining		Drive	Single reduction	on		(EE	S) with Anti-lock
						Bra	king System (ABS)

#### Gearbox

Gearbo	)X	
14 Spee	ed Tipmatic® Automated	
Ratios		
1	16.41	
2	13.28	
3	11.32	
4	9.16	
5	7.19	
6	5.82	
7	4.63	
8	3.75	
9	3.02	
10	2.44	
11	1.92	
12	1.55	
13	1.24	
14	1.00	
R1	14.77	
R2	11.95	

Frame
-------

Construction	Bolted and riveted
Material	S500MC
Section	270 x 85 x 8 mm
Frame width	942 - 762 mm waisted

### Steering

Type Hydraulically assisted
-----------------------------

Drive	Single reduction	

#### Steer Axle Electronically controlled air suspension with shock absorbers

Electronically controlled
air suspension with shock
absorbers and stabiliser

#### Rims & Tyres

Suspension

Rims	Steel 9.00 x 22.5
Tyres	Steer 315/60R22.5
	Drive 315/60R22.5

## **Electrical System**

Туре	CAN Bus system with
	central on-board computer
Voltage	24V
Alternator	110 AMP
Batteries	2 x 12v 230Ah

#### Fuel Tank

Capacity	480 Litres
Section	Regtangular steel RHS mounted Locking cap

Type	Liectionic brake System
	(EBS) with Anti-lock
	Braking System (ABS)
Features	Disc brakes, air dryer, asbestos free linings
Parking Brake	Spring brakes on rear axle

### Exhaust System

Ground discharge silencer, incorporating Diesle Particulate Filter (DPF)

#### General Equipment

donordi Equipment
60 Litre AdBlue® tank
Electronic immobiliser
Fuel filter with water separator
Mechanical battery master switch
Audible reverse warning with night silent
Central locking doors
Electronically controlled and heated rear view mirrors
Air management kit
Catwalk and step
Fixed fifth wheel
Hoses and couplings including ABS lead
Coupling lamp
Lane Guard System (LGS)
Emergency Brake Assist (EBA)

Electronic Stability Programme (ESP)

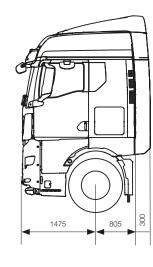
# **TGX 4X2 LOW HEIGHT TRACTOR**

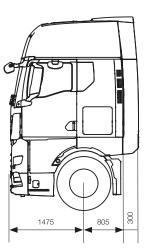
# Cab Options

'GN' Cab

'GM' Cab

'GX' Cab





#### MAN Truck & Bus UK Ltd.,

Frankland Road, Blagrove, Swindon. Wiltshire SN5 8YU www.mantruckandbus.co.uk

Ref: MAN TGX 4X2LHT / 08 Issue Date: May 2022 Technical illustrations are not binding. Front cover picture may not be standard equipment. We reserve the right to make modifications in line with technical progress.